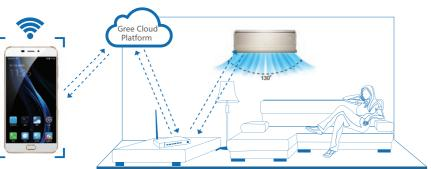




Smart Generation WiFi Control

Wi-Fi is available on all models of the Lomo range in both Apple and Android. After installing the "Gree+" app on your phone or tablet, you can remotely control the air conditioner from anywhere in the world.

Wi-Fi controls on 2.4 GHz only. This must be enabled on your router.





"iFeel" Remote Control

All units come with the Gree YAG1FB4 remote controller. Along with user and timer functions the YAG1FB4 also features "iFeel" control for greater comfort.



Wired Wall Controller XK76 (optional)

The Gree Lomo range can be connected to a stylish wired wall controller.

The wired wall controller offers 6 timer functions with a 14 day multi event timer, user function settings and a "child lock" capability.



"iChoose" LED Display

The Gree Lomo range features the new "iChoose" LED displays.

The display will show power, mode and set point. Using the remote you can see the setpoint or indoor temperatures and when it's time to sleep, the display can be switched off, leaving a pristine flat panel.



Smart Comfort

Smart Health

The Gree Lomo range comes with High Density Filters. These filters have a higher than normal density to filter more dust and pollen from the air. Mini Photocatalytic filters are also standard.

The Gree Lomo range has a coil drying function. When selected this automatically runs the indoor fan for a set period after switching the unit off. This dries the indoor coil to prevent the build-up of mildew.

Reliably Smart

- Soft Start software limits the compressor start up current
- Low voltage start up, provides protection against brown outs and poor power supplies
- Low power usage in standby mode, 0.5 watts
- Wide temperature cooling operation from -10~50°C
- Low temperature heating operation from -15~24°C



Intelligent Defrosting

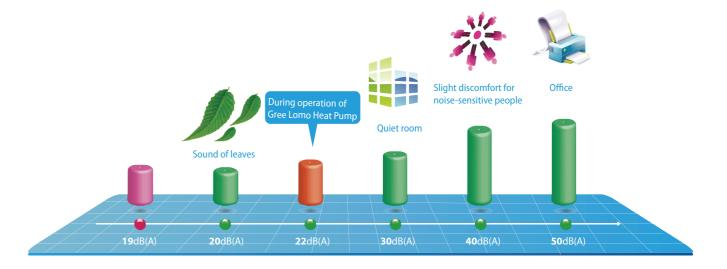
Intelligent defrosting is designed to minimise the defrost time and reduce the number of defrost cycles; therefore, reducing energy waste.



Quietly Smart

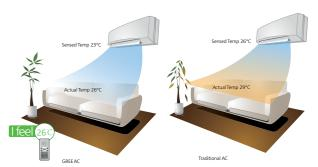
The new Lomo range of heat pumps incorporates noise reducing technology. Coupled with 7 fan modes you get perfect airflow with quiet operation.





iFeel

All Gree Lomo heat pumps feature "iFeel" functionality in your hand held remote control. By pressing the "iFeel" button on the remote control the temperature to control the unit is recorded from a sensor in the remote control rather than at the indoor unit on the wall. "iFeel" gives intelligent temperature control where it is needed and provides a more comfortable environment.



3D Airflow

Gree Lomo provides a greater spread of air with Auto 3D Air Flow. To provide directed comfort, the air direction can be set left or right and up or down.

Turbo Cooling

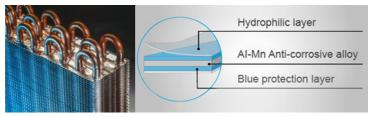
Provides maximum airflow and performance for 30 minutes to rapidly cool a room.

Smart Installer Features

- Anti-corrosive coating on all printed circuit boards to help protect the electronics
- Dry connection for gate card or remote on/off operation, great for schools and hotels
- Blue fin coils for corrosion protection
- Mono / multi compatible
- Intelligent Auto Reset, with power off memory function



Gate Card



Blue Fin Hydrophilic Coil




Without intelligent auto restart

When electric appliances all start up right after power is resumed, they will impact the national grid and affect the safety of power supply.



With intelligent auto restart

Electric appliances start up at different times after power is resumed; therefore, impact to the national grid is decreased.



Power Off Memory





Features





Auto+

Auto Clean

Wifi[®]

Wifi Control



LED

LED Display



'Turbo' Button

Intelligent

Defrosting

Healthy Filters



Self-diagnosis



Auto Restart



Intelligent Auto Restart



Dehumidifying

Energy Saving



Comfortable Sleep Curves







8°C Heating



Controller













Model		GWH07QC- K3DNB2A	GWH09QC- K3DNB2A	GWH12QC- K3DNB2D	GWH18QD- K3DNB2L	GWH21QE- K3DNB2H	GWH24QE- K3DNB2H	GWH28QE- K3DNB2H
Realcold Part Number		AC7311	AC7312	AC7313	AC7315	AC7316	AC7317	AC7318
Performance								
Cooling Capacity	kW	2.0(0.6-2.4)	2.5(0.2-3.7)	3.4(0.5-4.0)	5.27(1.8-6.0)	6.2(1.5-8.6)	7.1(1.1-9.4)	8.5(1.7-9.3)
Heating Capacity	kW	2.7(0.58-3.75)	3.0(0.38-4.0)	4.0(0.8-4.8)	5.6(1.9-7.0)	7.1(2.0-11)	8.0(1.8-10.7)	9.0(2.4-11.1)
Cooling Power Input	kW	0.46(0.17-0.7)	0.57(0.57-1.2)	0.89(0.12-1.5)	1.39(0.65-2.1)	1.55(0.53-3.53)	2.12(0.41-3.7)	2.66(0.56-4.0)
Heating Power Input	kW	0.62(0.13-1.15)	0.72(0.13-1.45)	1.04(0.16-1.54)	1.43(0.8-2.4)	1.67(0.41-3.6)	1.67(0.41-3.6)	2.7(0.45-3.8)
AEER	W/W	4.26	4.26	3.78	3.58	3.77	3.32	3.18
ACOP	W/W	4.26	4.04	3.79	3.56	3.93	3.31	3.40
Cooling Energy Stars	Nos	3.5	4	3	2.5	3	2	1.5
Heating Energy Stars	Nos	2.5	3.5	3	2.5	3	2	2
Dehumidifying Volume	L/hr	0.8	0.8	1.4	1.8	2.0	2.5	2.4
Air Flow Volume(Max)	L/sec	175	175	189	250	375	389	389
SPL (Min/Max) Indoor	dB(A)	23~40	22~40	26~44	26~48	30~50	35~51	35~52
SPL Outdoor	dB (A)	50	50	52	57	57	59	59
				Electrical				
Power Supply	220-240/50hz/1ph - Outdoor							
Recommended Circuit Breaker	Α	10	10	10	15	20	20	20
Cooling / Heating	Α	2.3/2.9	2.75 / 3.85	4.1 / 4.5	6.1 / 6.4	7.4 / 8.0	9.5 / 11.5	11 / 11.3
Control Wiring	3 Core plus Earth (4 Cores)							
Dimensions and Weights								
Indoor Dimension (W×H×D)	mm	845x289x209	845×289×209	845×289×209	970×300×224	1078×325×246	1078×325×246	1078×325×246
Indoor Net Weight	kg	10	10	10.5	13.5	15.5	16	16
Outdoor Dimension (W×H×D)	mm	782x540 x320	782×540×320	848×596×320	965×700×396	955×700×396	955×700×396	980×790×427
Outdoor Net Weight	kg	29	30	33	45	53.5	53.5	65
Installation								
Operating Temperature Range	°C	-10~50	-15~50	-15~50	-15~50	-15~50	-15~50	-15~50
Refrigerant		R410a						
Refrigerant Charge	kg	0.8	0.90	1.08	1.3	1.6	2.0	2.3
Pre-charged Pipe Length	m	5	10	10	10	10	10	10
Gas Additional Charge	g/m	20	20	20	20	20	50	50
Pipe Connections	mm	6.35 / 9.52	6.35 / 9.52	6.35 / 9.52	6.35 / 12.7	6.35 / 12.7	6.35 / 15.88	6.35 / 15.88
Max Pipe Height	m	10	10	10	10	10	10	10
Max Pipe Length	m	15	15	20	25	25	25	35

Note: Above parameters are for reference only. Actual parameters may vary.















For Installation and Sales:

For Parts and Warranty:



www.greeonline.com

0800 BUY GREE 0800 289 4733